Note Title 3/1/2009

Circuit Instructions

- PLEASE ATTEND CLASS TO GET YOUR KIT. ROLL WILL BE TAKEN.
- The "check-off" procedure is that you bring your completed circuit to class on the check-off day.
- Also, for "check-off" bring your written, circuit report with stapled, signed circuit cover-sheet.
- The report *must* be neatly drawn with the template provided in the circuit kit or with a drawing program (Visio, or whatever you want).

• YOUR REPORT MUST ACCOMPANY YOUR CIRCUIT FOR CHECK-OFF

• ALL CIRCUITS MUST BE COMPLETED TO GET A PASSING GRADE IN THE COURSE.

• Students enjoy the circuits, which are easy and fun to build!

Circuit Lecture and Due Dates Instructions

• Circuit 1 due Wednesday M

provide complete schemetts all LEDS

Describe in Bylish with references to your schematics why the CED is on loff when the switch is efflow. Bring in your surpletod tits to dess on Wednesday, Merch! Instructions

- Show all your steps--answers alone are not sufficient.
- Homework must be done neatly.
- Use straight-edged paper (no notebook tear-outs with ragged edges).
- Please STAPLE papers to a signed cover sheet.

Homework Problems

Problem 5.4 (a). Plot the expression on a 4-variable K-map. (10 points)

Problem 5.4 (b). Simplify the K-map from 5.4 (a) into SOP form. Begin with a fresh map. (10 points)

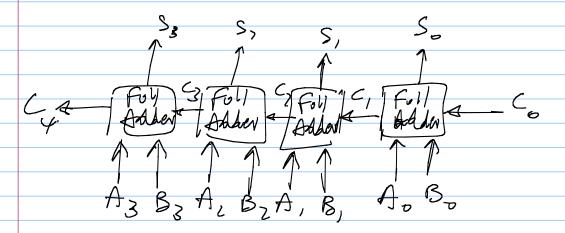
Problem 5.4 (c). Simplify the K-map from 5.4 (a) into POS form. Begin with a fresh map. (10 points)

Problem 5.6 (a). To work, use guideline summary from class; ignore "essential prime implicants." (20 points)

Problem 5.8 (a). (Note that the problem asks for both SOP and POS simplifications.) (20 points)

Problem 5.12 (c). (POS simplification.) (10 points)

Problem 5.21 (b). (Note that POS form is requested even though the problem statement is given in min-terms.) Plot the min-term map, then redraw with 0's, and group the 0's. (20 points)



$$\begin{array}{c} X \\ Y \\ C_{in} \end{array} \longrightarrow \begin{array}{c} Som = \sum m \left(\frac{1}{2}, \frac{2}{4}, \frac{7}{2} \right) = \\ = X'Y'C_{in} + X'Y'C_{in} + XY'C_{in} + XY'C_{in} = \\ \hline X Y C_{in} & C_{out} &$$

Here on the resulting circuits:

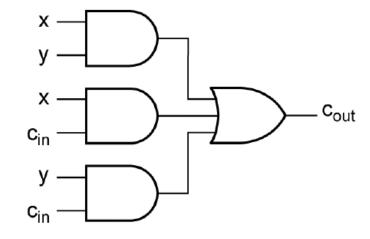
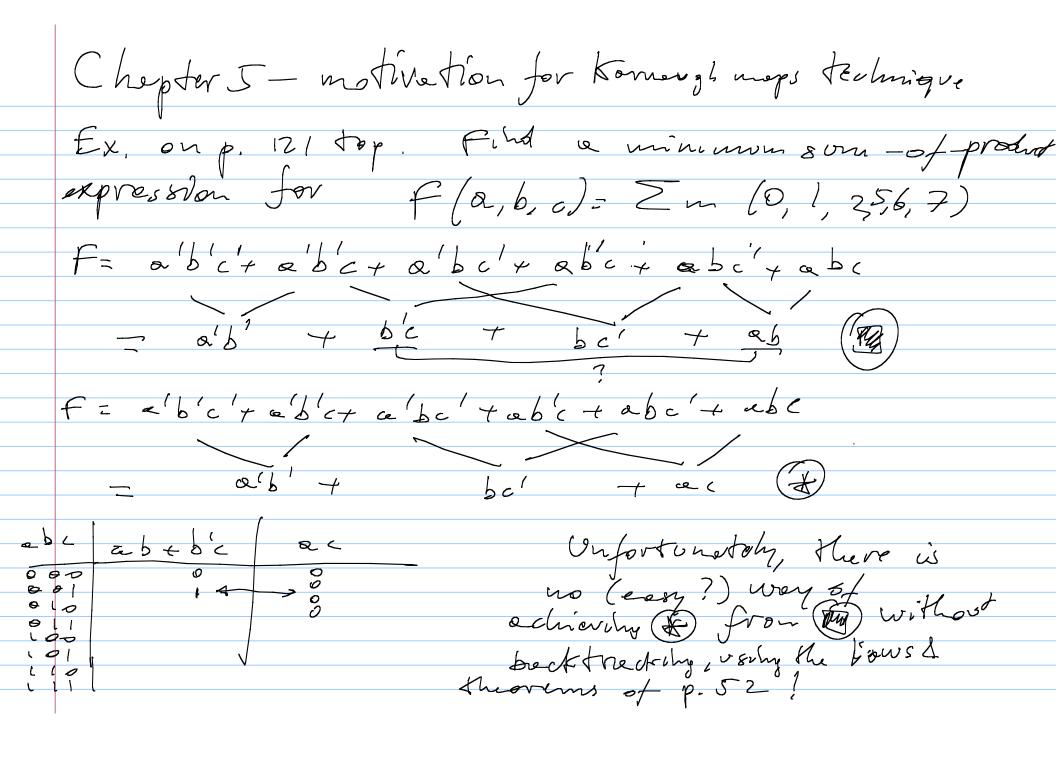
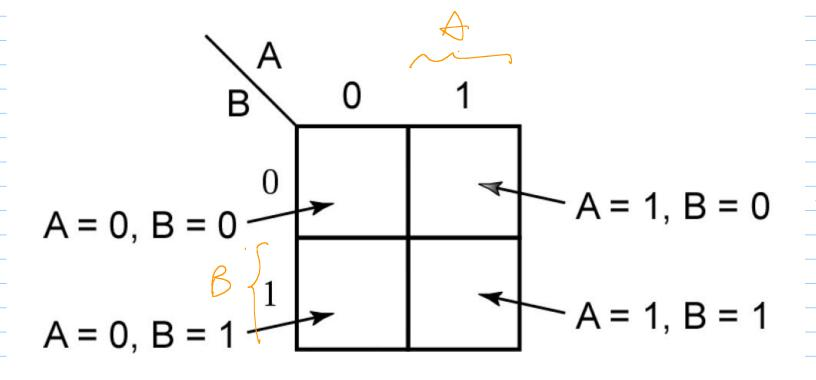


Figure 4-5: Implementation of Full Adder



Chapter 5

for two variables (A and B)



Section 5.2, p. 121

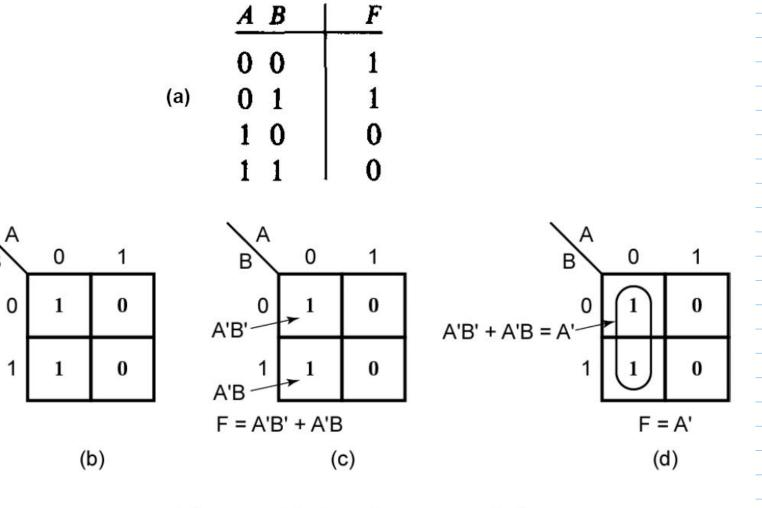


Figure 5-1a, b, c, and d

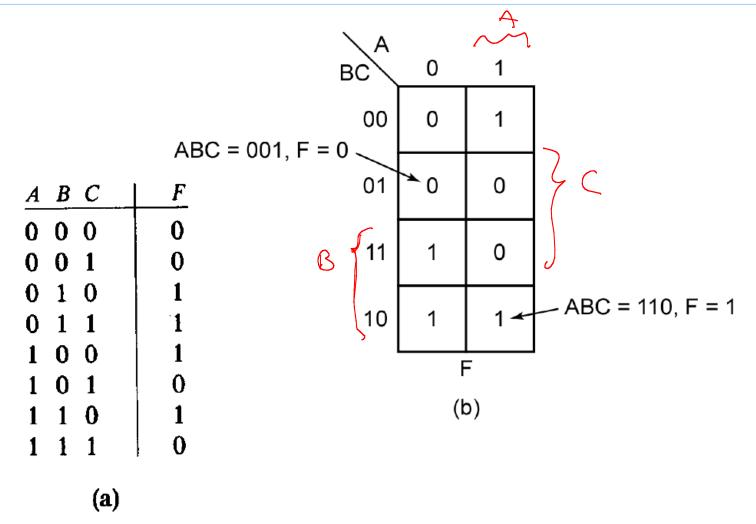


Figure 5-2: Karnaugh Map for Three-Variable Function

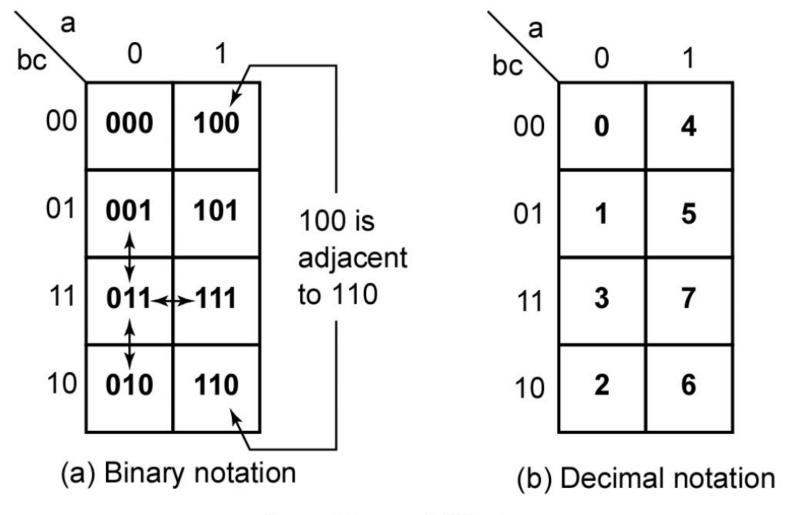


Figure 5-3: Location of Minterms on a Three-Variable Karnaugh Map

